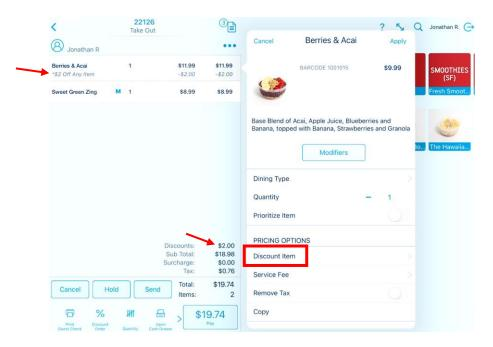


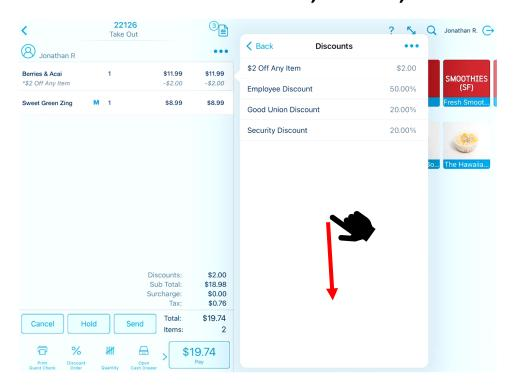
Removing Discounts



- 1. BEGIN BY SELECTING A DISCOUNTED ITEM BY TAPPING ON IT
- 2. Next, on the order screen, tap the Name of the Item you would like to discount. You will then see the order details window appear



3. ONCE THE DISCOUNTS APPEAR, <u>DRAG DOWN ON THE POPUP</u> UNTIL YOU SEE THE ADDITIONAL OPTIONS: REMOVE DISCOUNTS, MANUAL, AND SCAN

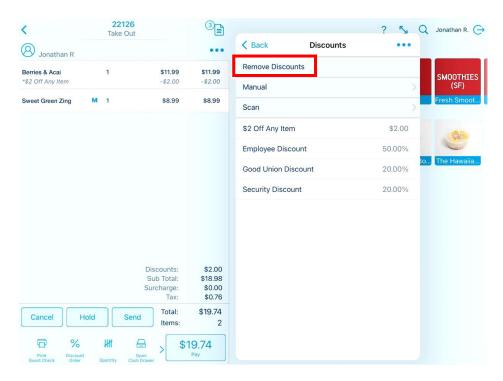




Removing Discounts



4. SELECT REMOVE DISCOUNTS



5. THE DISCOUNT WILL BE REMOVED FROM THE ITEM

